PLATEAU 2024 ANNUAL REPORT

PLATEAU

5 EST. 1949

ANNIVERSARY

Board PresidentChief Executive OfficerFrank GarnettLauna Waller

STATISTICS IN CONTRACTOR

A Joint Message

Dear Members,

We are proud to present you with our annual report for fiscal year 2024. Despite the challenges posed by the global financial and political landscape, your Cooperative has continued to innovate, adapt, and excel. The past year was undoubtedly made more difficult by the loss of two of our beloved long-time Board members: Larry Wallin and Michael Montoya.

In 2024, your Cooperative remained committed to expanding fiber access to all members. To further this goal, ENMR added more than 400 miles of fiber to our nearly 8,000-mile network. By the end of the year, almost 98% of our members had access to ENMR fiber.

In addition to our fiber expansion efforts, your Cooperative awarded scholarships to local students pursuing higher education, distributed capital credit checks to members in December, and granted sponsorships to various organizations. We funded programs for children and schools, while employees dedicated countless volunteer hours and personal donations to support local initiatives in the communities they live and work in.

Looking ahead, we see great potential for future growth. We're particularly excited about the completion of on-going grant projects, which will play a crucial role in our future success. By leveraging our core strengths and resources, we can take full advantage of these opportunities and create long-term value for our members.

As stewards of your Cooperative, we continue to commit to "provide dependable area-wide communication and information services at the lowest price, consistent with sound economy and good management". Thank you for your continued support; it's what empowers us to achieve our goals.

Sincerely,

Frank Garnett Board President

Launa Waller Chief Executive Officer



IN MEMORIAM

Larry Wallin

ENMR Board President 2021-2024

ENMR Board of Directors 1988-2021

Larry Wallin, ENMR Board President, passed away July 6, 2024. A resident of Logan, NM, Larry's life was a testament to his dedication, service, and community involvement.

One of Larry's most enduring legacies was his service on the Plateau Board. Elected on April 23, 1988, he represented Bellview, San Jon, Logan, and Grady (Districts 3 & 13) with unwavering dedication for 36 years. In 2021, following the retirement of Frank Blackburn, Larry stepped into the role of Board President, a position he held with distinction until his passing. His leadership was characterized by a genuine desire to make a difference. His commitment to our organization went far beyond mere duty; it was a reflection of his strong belief in the power of community and the importance of giving back.

Larry Wallin was a pillar of strength and wisdom. His legacy is one of selfless service, profound impact, and an enduring commitment to the community he loved. He will be deeply missed by all who had the privilege of knowing him and working alongside him.

IN MEMORIAM

Michael **Montoya**

Plateau Board Vice President 2004-2025

ENMR Board of Directors 1999-2025



Michael Montoya, a dedicated leader and longtime advocate for rural telecommunications, passed away on January 17, 2025.

A lifelong resident of Roy, NM, Michael faithfully served as the Vice President of the Plateau Board of Directors, representing Position 6 and serving the communities of Roy, Clayton, and Nara Visa (Districts 6, 7, and 8). His commitment to the Cooperative spanned over 25 years, having first joined the Board on April 17, 1999. Michael was passionate about improving communication services for rural New Mexico.

Michael Montoya's impact will be remembered by his colleagues, friends, and the many community members he served. His legacy of service and commitment will continue to inspire those privileged to work alongside him.

CELEBRATING











75 YEARS











2 0 2 4 BY THE NUMBERS



Paid over **\$3 Million** in capital credit retirements to the membership



Paid nearly **\$164,000** in scholarships for area college students



Completed construction of **400 miles** of fiber, reaching **almost 98%** of the membership



Sponsored **54 students** for the NTCA Youth Tour since 1996



Supported area county fair livestock shows with add-on dollars to each participant



RECOGNITION

2024 Plateau Education Foundation Scholarship Winners

Robert M. Harris Memorial Scholarship - \$8,000



Heidi L . Macfarlane Melrose High School Eastern New Mexico University



Taylee Sours Texico High School Clovis Community College



Camryn Dawn Cantrell Logan High School Texas Tech University

Evelyn Patterson Memorial Scholarship - \$8,000



Madison Marie Hodges Texico High School West Texas A&M University



Isabella Elena Coronado Logan High School Clovis Community College



Solomon Keith Ross Santa Rosa High School Oklahoma Christian University

PLATEAU ANNUAL REPORT | 2024

Vocational Careers Scholarship - \$5,000

NAME

Kenzie Bequette

SCHOOL DISTRICT

Fort Sumner High School

COLLEGE/UNIVERSITY South Plains College

Occupational, Trade & Technical Careers Scholarship - \$5,000

NAME

SCHOOL DISTRICT

Jayton James Morris Ryan Michael Fisher

Fort Sumner High School Fort Sumner High School

COLLEGE/UNIVERSITY

South Plains College New Mexico State University

Tom M. Phelps Scholarship - \$4,000

NAME

Grant Palla Ivy Norman

SCHOOL DISTRICT

Oklahoma State University Texas Tech University

COLLEGE/UNIVERSITY

Oklahoma State University Texas Tech University

Banner Scholarship - \$3,000

NAME

Bailey Jo Cline Lily Macfarlane Cade Paul Figg Morgan Ryleigh Thatcher Stacy Jay Harral Jake Reid Lamb Karleigh Rae Erramouspe Laramee J. Shields Nanci Yesenia Galindo Cash Van Burney Daniel Romero Hailee Dawn Robertson Kaeden Lee Stoner Kaylee Ann Williams Elizabeth Larie Horner Sarah Mackenzie Archuleta Brookel LeeAnne Smith Aurelio J. Vigil Kristen Nicole Moyer Seth Eli Saiz Joaquin Jordan Segura Cynthia Chavez James Lowery Davis Ryan Tenorio Caiden Tristan Mack

SCHOOL DISTRICT

Clovis High School Melrose High School Texico High School Texico High School Pecos High School Corona High School Corona High School Logan High School **Clayton High School** Fort Sumner High School Santa Rosa High School Logan High School Logan High School Logan High School Logan High School San Jon High School Logan High School Fort Sumner High School Santa Rosa High School Fort Sumner High School

COLLEGE/UNIVERSITY

Boise State University University of New Mexico West Texas A&M University Lubbock Christian University Texas Tech University **Clarendon** College Oklahoma State University Eastern New Mexico University **Clovis Community College Clarendon** College Eastern New Mexico University Mesaland Community College Wayland Baptist University Eastern New Mexico University Eastern New Mexico University Eastern New Mexico University Eastern New Mexico University

South Plains College Eastern New Mexico University Eastern New Mexico University Dona Ana Community College South Plains College Eastern New Mexico University New Mexico State University



NAME

Marvin Reese

SCHOOL DISTRICT

San Jon High School

COLLEGE/UNIVERSITY

Committed to Excellence Scholarship - \$2,500

NAME

Jett Vick

SCHOOL DISTRICT Fort Sumner High School COLLEGE/UNIVERSITY

West Texas A&M University

BOARD OF DIRECTORS

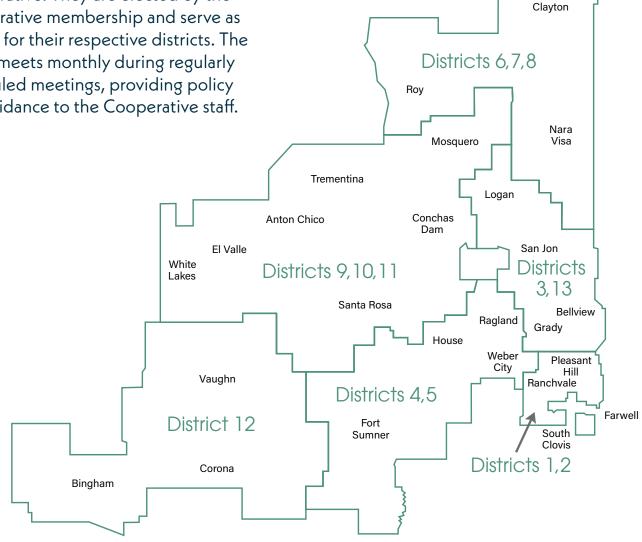




SERVICE

Board of Directors

The Board of Directors is comprised of individuals from diverse backgrounds committed to the success of your Cooperative. They are elected by the Cooperative membership and serve as a voice for their respective districts. The Board meets monthly during regularly scheduled meetings, providing policy and guidance to the Cooperative staff.



FINANCIAL STATEMENTS

ENMR BALANCE SHEET (PARENT COMPANY) DECEMBER 31, 2024 AND 2023

ASSETS	2024	2023
CURRENT ASSETS		
Cash and cash equivalents	\$ 10,162,067	\$ 7,557,702
Subscriber accounts receivable (Note 1)	662,348	705,436
Settlements and access accounts receivable	2,220,888	2,299,435
Other accounts receivable	54,555	222,702
Accounts receivable - affiliates	4,806	3,170,127
Materials and supplies	8,680,373	8,971,228
Prepaid income taxes	213,494	285,701
Other current assets	1,105,533	939,904
Total current assets	23,104,064	 24,152,235
NONCURRENT ASSETS		
Securities available for sale	17,818,602	16,972,644
Investment in affiliates	93,925,151	91,702,489
Investment in nonaffiliates	1,335,200	1,309,796
Deferred income taxes	578,915	214,215
Right of use assets - operating leases	1,569,599	1,865,470
Other noncurrent assets	6,625,957	7,115,920
Total noncurrent assets	121,853,424	119,180,534
PROPERTY, PLANT, AND EQUIPMENT		
Telecommunications and other plant	312,692,781	297,523,342
Telecommunications plant under construction	6,024,464	7,849,826
Gross property, plant, and equipment	318,717,245	305,373,168
Less accumulated depreciation and amortization	(185,016,542)	(176,925,262)
Net property, plant, and equipment	133,700,703	128,447,906
TOTAL ASSETS	\$ 278,658,191	\$ 271,780,675
LIABILITIES AND MEMBERS' EQUITY		
CURRENT LIABILITIES		
Accounts payable, trade		7.224.291
10000110 DAVADIC, LIAUC	\$ 9.415.302	\$
	\$ 9,415,302 517,835	\$, , -
Advance billings and customer deposits	\$ 9,415,302 517,835 38,090	\$ 491,104
Advance billings and customer deposits Other accrued taxes	\$ 517,835	\$ 491,104
Advance billings and customer deposits Other accrued taxes Income taxes payable	\$ 517,835	\$ 491,104 1,067,615
Advance billings and customer deposits Other accrued taxes Income taxes payable Lease obligations, current	\$ 517,835 38,090 -	\$ 491,104 1,067,615 - 130,876
Advance billings and customer deposits Other accrued taxes Income taxes payable Lease obligations, current	\$ 517,835 38,090 - 107,064	\$ 491,104 1,067,615 - 130,876 1,959,095
Advance billings and customer deposits Other accrued taxes Income taxes payable Lease obligations, current Other accrued liabilities Total current liabilities	\$ 517,835 38,090 - 107,064 2,319,970	\$ 491,104 1,067,615 - 130,876 1,959,095
Advance billings and customer deposits Other accrued taxes Income taxes payable Lease obligations, current Other accrued liabilities	\$ 517,835 38,090 - 107,064 2,319,970 12,398,261	\$ 491,104 1,067,615 - 130,876 1,959,095
Advance billings and customer deposits Other accrued taxes Income taxes payable Lease obligations, current Other accrued liabilities Total current liabilities	\$ 517,835 38,090 - 107,064 2,319,970	\$ 491,104 1,067,615 - 130,876 1,959,095
Advance billings and customer deposits Other accrued taxes Income taxes payable Lease obligations, current Other accrued liabilities Total current liabilities LONG-TERM DEBT OTHER LIABILITIES AND DEFERRED CREDITS Post retirement benefit obligation	\$ 517,835 38,090 - 107,064 2,319,970 12,398,261	\$ 491,104 1,067,615 130,876 1,959,095 10,872,981
Advance billings and customer deposits Other accrued taxes Income taxes payable Lease obligations, current Other accrued liabilities Total current liabilities LONG-TERM DEBT OTHER LIABILITIES AND DEFERRED CREDITS Post retirement benefit obligation Lease obligations, long-term	\$ 517,835 38,090 - 107,064 2,319,970 12,398,261 3,324,994	\$ 491,104 1,067,615 130,876 1,959,095 10,872,981 968,734
Advance billings and customer deposits Other accrued taxes Income taxes payable Lease obligations, current Other accrued liabilities Total current liabilities LONG-TERM DEBT OTHER LIABILITIES AND DEFERRED CREDITS Post retirement benefit obligation Lease obligations, long-term	\$ 517,835 38,090 - 107,064 2,319,970 12,398,261 3,324,994	\$ 491,104 1,067,615 130,876 1,959,095 10,872,981 968,734 1,734,594 495
Advance billings and customer deposits Other accrued taxes Income taxes payable Lease obligations, current Other accrued liabilities Total current liabilities LONG-TERM DEBT OTHER LIABILITIES AND DEFERRED CREDITS Post retirement benefit obligation Lease obligations, long-term Other deferred credits	\$ 517,835 38,090 - 107,064 2,319,970 12,398,261 3,324,994 1,462,535 -	\$ 491,104 1,067,615 130,876 1,959,095 10,872,981 968,734 1,734,594 495
Advance billings and customer deposits Other accrued taxes Income taxes payable Lease obligations, current Other accrued liabilities Total current liabilities LONG-TERM DEBT OTHER LIABILITIES AND DEFERRED CREDITS Post retirement benefit obligation Lease obligations, long-term Other deferred credits Total other liabilities and deferred credits MEMBERS' EQUITY	\$ 517,835 38,090 - 107,064 2,319,970 12,398,261 3,324,994 1,462,535 - 4,787,529	\$ 491,104 1,067,615 130,876 1,959,095 10,872,981 968,734 1,734,594 495
Advance billings and customer deposits Other accrued taxes Income taxes payable Lease obligations, current Other accrued liabilities Total current liabilities LONG-TERM DEBT OTHER LIABILITIES AND DEFERRED CREDITS Post retirement benefit obligation Lease obligations, long-term Other deferred credits Total other liabilities and deferred credits MEMBERS' EQUITY Patronage capital	\$ 517,835 38,090 - 107,064 2,319,970 12,398,261 3,324,994 1,462,535 -	\$ 491,104 1,067,615 130,876 1,959,095 10,872,981 968,734 1,734,594 495 2,703,823
Advance billings and customer deposits Other accrued taxes Income taxes payable Lease obligations, current Other accrued liabilities Total current liabilities LONG-TERM DEBT OTHER LIABILITIES AND DEFERRED CREDITS Post retirement benefit obligation Lease obligations, long-term Other deferred credits	\$ 517,835 38,090 - 107,064 2,319,970 12,398,261 3,324,994 1,462,535 - 4,787,529 127,174,625	\$ 491,104 1,067,615 130,876 1,959,095 10,872,981 968,734 1,734,594 495 2,703,823 119,670,436
Advance billings and customer deposits Other accrued taxes Income taxes payable Lease obligations, current Other accrued liabilities Total current liabilities LONG-TERM DEBT OTHER LIABILITIES AND DEFERRED CREDITS Post retirement benefit obligation Lease obligations, long-term Other deferred credits Total other liabilities and deferred credits MEMBERS' EQUITY Patronage capital Nonpatronage retained earnings	\$ 517,835 38,090 - 107,064 2,319,970 12,398,261 3,324,994 1,462,535 - 4,787,529 127,174,625 130,838,634	\$ 491,104 1,067,615 130,876 1,959,095 10,872,981 968,734 1,734,594 495 2,703,823 119,670,436 131,183,430
Advance billings and customer deposits Other accrued taxes Income taxes payable Lease obligations, current Other accrued liabilities Total current liabilities LONG-TERM DEBT OTHER LIABILITIES AND DEFERRED CREDITS Post retirement benefit obligation Lease obligations, long-term Other deferred credits Total other liabilities and deferred credits MEMBERS' EQUITY Patronage credital Nonpatronage retained earnings Accumulated other comprehensive income (loss)	 517,835 38,090 - 107,064 2,319,970 12,398,261 3,324,994 1,462,535 - 4,787,529 127,174,625 130,838,634 3,459,142 261,472,401	491,104 1,067,615 130,876 1,959,095 10,872,981 968,734 1,734,594 495 2,703,823 119,670,436 131,183,430 7,350,005
Advance billings and customer deposits Other accrued taxes Income taxes payable Lease obligations, current Other accrued liabilities Total current liabilities LONG-TERM DEBT OTHER LIABILITIES AND DEFERRED CREDITS Post retirement benefit obligation Lease obligations, long-term Other deferred credits Total other liabilities and deferred credits MEMBERS' EQUITY Patronage capital Nonpatronage retained earnings Accumulated other comprehensive income (loss)	 517,835 38,090 - 107,064 2,319,970 12,398,261 3,324,994 1,462,535 - 4,787,529 127,174,625 130,838,634 3,459,142	\$ 491,104 1,067,615 130,876 1,959,095 10,872,981 968,734 1,734,594 495 2,703,823 119,670,436 131,183,430 7,350,005

ENMR STATEMENT OF INCOME (PARENT COMPANY) FOR THE YEARS ENDED DECEMBER 31, 2024 AND 2023

	2024	2023
OPERATING REVENUES		
Local network and non-regulated services	\$ 8,817,672	\$ 8,370,624
Interstate access services	27,283,541	27,020,433
Intrastate access services	2,347,270	2,410,681
Other operating revenues	2,812,207	2,734,289
Total operating revenues	41,260,690	40,536,027
OPERATING EXPENSES		
Plant specific operations	9,750,779	9,060,107
Plant nonspecific operations	3,445,267	3,130,540
Depreciation	14,135,856	13,114,710
Customer operations	2,331,164	2,057,237
Corporate operations	3,130,226	2,986,896
Non-regulated expenses	755,303	767,562
Other operating taxes	1,199,141	1,118,946
Total operating expenses	34,747,736	32,235,998
Net operating margins	6,512,954	8,300,029
NONOPERATING INCOME (LOSS)		
Interest and dividend income	1,085,674	987,018
Investment gain (loss)	645,558	1,009,228
Income from affiliates	2,227,541	2,268,342
Other nonoperating expense	807,488	373,901
Total nonoperating income (loss)	4,766,261	4,638,489
NET MARGINS BEFORE INCOME TAXES	11,279,215	12,938,518
INCOME TAX BENEFIT (EXPENSE)	 (669,201)	(712,638)
NET MARGINS	\$ 10,610,014	\$ 12,225,880

Note 1: Subscriber accounts receivable are presented net of allowance for doubtful accounts of \$53,846 in 2024 and \$47,233 in 2023.

OFCONNECTIONS



www.facebook.com/plateautel